

Current Transformer ZN1AC-CST60

•Zennia

Technical Documentation

FEATURES

- The transformer allows measuring the power to calculate data about energy consumption.
- Please refer to the KES Plus datasheet for connection.
- Dimensions 40 x 25.5 x 26mm
- Conformity with the CE directives.

TRANSFORMER SPECIFICATIONS AND CONNECTIONS	
CONCEPT	DESCRIPTION
Current range	0.03 to 60A
Current Ratio	60A/20mA
Operation temperature	-40°C to 65°C
Storage temperature	-45°C to 85°C
Accuracy $@R_{L} \le 10\Omega$	1%
Linearity $@R_L \le 10\Omega$	0.5%
Phase error at rated current range	≤3.5°
Dielectric strength	2.5KV
Secondary side cable section	0.33mm ² (22 AWG)
Secondary side cable length ⁽¹⁾	1.8m
Weight	60g
Maximal diameter of primary side cable	Ø9.5mm
Transformer ratio (loops number)	Np:Ns=1:3000



Figure 1. Current Transformer

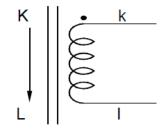
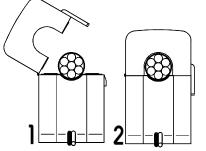


Figure 2. Schematic of the Current Transformer

⁽¹⁾ It is not allowed to modify the cable length of the current transformer (Neither cutting nor splicing are allowed)

TRANSFORMER INSTALLATION



▲ Important: Secondary side cables must be connected to KES Plus (keeping polarity) <u>before</u> closing the clamp to the primary side cable.

1. Open the transformer clamp and put the phase cable inside it respecting the orientation.

2. Close the clamp around the cable fixing the lateral clip

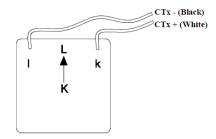


Figure 3. Connection of the current transformer to the KES Plus.

SAFETY INSTRUCTIONS

- Installation should only be performed by qualified professionals according to the laws and regulations applicable in each country.
- Do not connect the mains voltage nor any other external voltage to any point of the signal wiring; it would represent a risk for the entire system. The facility must have enough insulation between the mains (or auxiliary) voltage and the signal wiring or the wires of other accessories, in case of being installed.
- Keep the device away from water and do not cover it with clothes, paper or any other material while in use.
- The WEEE logo means that this device contains electronic parts and it must be properly disposed of by following the instructions at http://zennio.com/weee-regulation.